Exova Warringtonfire, Frankfurt Industriepark Höchst, C369 Frankfurt am Main D-65926 Germany T:+49 (0) 69 305 3476 F:+49 (0) 69 305 17071 E:EBH@exova.com



Testing. Advising. Assuring.

Test report No. 2017-1364

for applying of a required "Verwendbarkeitsnachweis" issued 02.05.2017

Applicant: ALKOR DRAKA

75; rue Pasteur

60140 LIANCOURT

FRANCE

Date of order: 29.03.2017

Date of sampling: no official sampling of the specimen by a representative

of Exova Warringtonfire, Frankfurt

Date of arrival: 05.04.2017

21.04.2017 + 27.04.2017

Order

Testing of the flammability (building class B1) according to DIN 4102-1 (May 1998)

Description / designation of the test object

Fabric samples designated as "1108"

Description of the relevant test procedure

DIN 4102 part 1 (Mai 1998)

This test report does not replace the required "Verwendbarkeitsnachweis". It is only used for issuing the "Verwendbarkeitsnachweis".

page 2 of 9

1. Description of the test material

1.1 Details of the customer:

Fabric samples designated as "1108"

Probenbeschreibung:

Product name: 1108

Product description:

PVC souple ignifugé dans la masse

- 1108, Gris 20014, épaisseur 0,39 mm, masse surfacique 555 g/m²
- 1108, Blanc 1295 épaisseur 0,41 mm, masse surfacique 555 g/m²

Intended end use of product: SCREEN

1.2 By Exova Warringtonfire, Frankfurt determined values:

Fabric samples

Colour: white grey

Thickness: 0,41 mm 0,42 mm

Square weight: 556 g/m² 547 g/m²

Testing after storing 14- days under climatic conditions (23°C / 50 % rel. humidity).

page 3 of 9

2. Test results

2.1.1 Brandschachtprüfung according to DIN 4102-1

Sample A: Material tested in production direction. Colour: white

Sample B: Material tested crosswise to the production direction. Colour: white

Sample C: Material tested in production direction. Colour: grey

Sample D: Material tested crosswise to the production direction. Colour: grey

	Test results of the Brandschacht tests part 1							
line			Measurements test sample					
no.			Α	В	С	D		
1	no. test arrangement according to DIN 4102 part 15, table 1		1	1	1	1		
2	flame height max. over lower sample edge time 1)	cm	60	60	70	70		
	time 1)	min : s	0:17	0:14	0:17	0:17		
3	ascertainments on the front side Flaming/glowing time 1)	min : s	0:03	0:04	0:06	0:03		
4	melting / burning through time 1)	min : s	0:11	0:09	0:10	0:11		
5	ascertainments on the back side Flaming/glowing time 1)	min : s	no	no	no	no		
6	discolouring time 1)	min : s	no	no	no	no		
7 8 9	burning droplets begin 1) extent occasional dropping of material constant dropping of material	min : s	not occured	not occured	not occured	not occured		
10 11 12	separating from burning sample parts begin 1) occasional separating parts constant separating parts	min : s	no	no	no	no		
13	duration of burning on the sieve tray (max.)	min : s	not occured	not occured	not occured	not occured		
14	influence on the burner flame by dropping of / separating material time ¹⁾	min : s	yes	yes	yes	yes		
15 16	earlier end of test end of the fire scenario on the sample 1) time of a possible resulted	min : s	no	no	no	no		
	test stop 1)	min : s						

¹⁾ time from start of test



Test report No. 2017-1364 issued 02.05.2017

	Test results of the Brandschacht tests part 2								
line		Measurements test sample							
no.			Α	В	Ċ	D			
	flaming after end of test		/	/	/	/			
17	duration		/	/	/	/			
18	number of sample	min : s	/	/	/	/			
19	front side of sample		/	/	/	/			
20	backside of sample		/	/	/	/			
21	flame length	cm	-	·	-	-			
	glowing after end of test		not	not	not	not			
22	duration	min . s	occured	occured	occured	occured			
23	number of sample		/	/	/	/			
	place of occurrence		/	/	/	/			
24	lower sample part		/	/	/	/			
25	upper sample part		/	/	/	/			
26	front side of sample		/	/	/	/			
21	27 backside of sample		/	/	/	/			
	smoke density								
28	< 400 % x min		145	155	175	179			
29	> 440 % x min		/	/	/	/			
28 29 30	diagram in annex no.		1	2	3	4			
	residual length								
31	single results	cm	50 / 64	56 / 50	48 / 50	46 / 55			
			52 / 57	70 / 68	54 / 49	50 / 49			
32	average of the single results	cm	55	61	50	50			
33	photo of the sample on page		5	5	5	5			
	smoke temperature								
34	max. of the average results	°C	114	115	116	136			
35	time 1)	min : s	8:23	0:24	0:22	0:23			
36	diagram in annex no.		1	2	3	4			

¹⁾ time from start of test

Remarks: Because of the residual length of > 45 cm in two tests, the quantity of tests could be

reduced, according to DIN 4102-16.

Melting the sample.



2.1.2 Appearance of the specimen after the test:



Sample A



Sample B



Sample C



Sample D

page 6 of 9

2.2.1 Normal flammability test according to DIN 4102-1

Test with edge ignition without deposit Flame application on: lower sample edge Edge ignition

Length direction Colour: white

Sample-no.		_		•	4	_	
Time from start of test		1	2	3	4	5	
Ignition point [s]		1	1	1	1	1	
Reaching the measuring mark within 20 seconds		no	no	no	no	no	
Self-extinguishing of the flar	ne [s]	15	15	15	15	15	
Max. flame height	[mm]	50	50	50	50	50	
Time	[s]	10	10	9	9	10	
End of afterflaming	[s]	-	-	-	-	-	
End of afterglowing	[s]	-	-	-	-	-	
Flames extinguished after	[s]	-	-	-	-	-	
Smoke development		strong smoke development					
(visual impression)low / moderate / strong			strong s	silloke deve	юртнети		
Separating from burning material		no	no	no	no	no	
Time	[s]	-	-	-	-	-	

Remarks: none

Cross direction Colour: white

Sample-no.		1	2	3	4	5
Time from start of test						
Ignition point [s]		1	1	1	1	1
Reaching the measuring mark within 20 seconds		no	no	no	no	no
Self-extinguishing of the flar	ne [s]	15	15	15	15	15
Max. flame height	[mm]	50	50	50	50	50
Time	[s]	10	9	10	10	9
End of afterflaming	[s]	-	-	-	-	-
End of afterglowing	[s]	-	-	-	-	-
Flames extinguished after [s]		-	-	-	-	-
Smoke development (visual impression)		strong s	moke deve	lopment		
Separating from burning ma	no	no	no	no	no	
Time	[s]	-	-	-	-	-

Remarks: none

page 7 of 9

2.2.2 Normal flammability test according to DIN 4102-1

Test with edge ignition without deposit Flame application on: lower sample edge Edge ignition

Length direction Colour: grey

Sample-no.		4				_	
Time from start of test		1	2	3	4	5	
Ignition point [s]		1	1	1	1	1	
Reaching the measuring mark within 20 seconds		no	no	no	no	no	
Self-extinguishing of the flar	ne [s]	15	15	15	15	15	
Max. flame height	[mm]	70	60	60	60	60	
Time	[s]	13	11	10	10	11	
End of afterflaming	[s]	-	-	-	-	-	
End of afterglowing	[s]	-	-	-	-	-	
Flames extinguished after	[s]	-	-	-	-	-	
Smoke development		strong smoke development					
(visual impression)low / moderate / strong			strong s	silloke deve	юртнети		
Separating from burning material		no	no	no	no	no	
Time	[s]	-	-	-	-	-	

Remarks: none

Cross direction Colour: grey

Sample-no.		- 1	2	3	4	5
Time from start of test						
Ignition point [s]		1	1	1	1	1
Reaching the measuring mark within 20 seconds		no	no	no	no	no
Self-extinguishing of the flar	ne [s]	15	15	15	15	15
Max. flame height	[mm]	60	60	60	50	50
Time	[s]	10	10	11	9	9
End of afterflaming	[s]	-	-	-	-	-
End of afterglowing	[s]	-	-	-	-	-
Flames extinguished after [s]		-	-	-	-	-
Smoke development (visual impression)		strong s	moke deve	lopment		
Separating from burning ma	no	no	no	no	no	
Time	[s]	-	-	-	-	-

Remarks: none



2.2.3 Appearance of the sample after the small burner test:





Assessment

The material described in chapter one fulfils the requirements of the building class B2 according to DIN 4102-1 (Mai 1998).

The determined test results show that the material also fulfils the requirements

of the building class B1

according to DIN 4102-1 (Mai 1998).

Special note

The fire test result is only valid for the material described in chapter one in the tested colour and square weight.

The test was carried out in free hanging configuration.

The distance to other plane material must be more or equal then 40 mm.

The material wasn't tested after an outside storage.

In combination with other materials (for example coatings, deposits) the burning behaviour could be influenced unfavourable so that the classification above is not valid any longer. According to DIN 4102-1 the burning behaviour in combination with other materials has to be tested separately.

This test report does not replace the required "Verwendbarkeitsnachweis". It is only used for issuing the "Verwendbarkeitsnachweis".

Frankfurt, the 02.05.2017

H. Anders

Tester in Charge

Dipl.-Ing. T. Zachäus Laboratory supervisor

This Test report is valid until 20.04.2022.

The results of the tests relate only to the behaviour of the test specimen which is designated on the top.

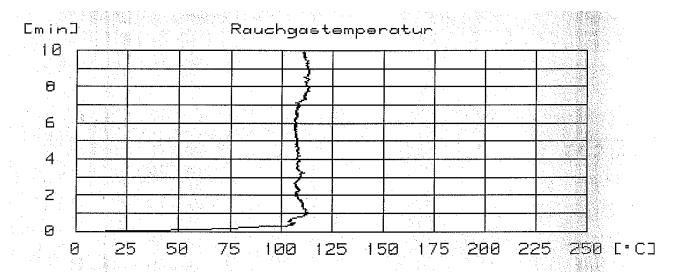
Test reports are only allowed to be published or reproduced, not changed in form and tenor without permission of the Exova Warringtonfire, Frankfurt. The abridged account of a test report is only allowed with the agreement of the Exova Warringtonfire, Frankfurt.

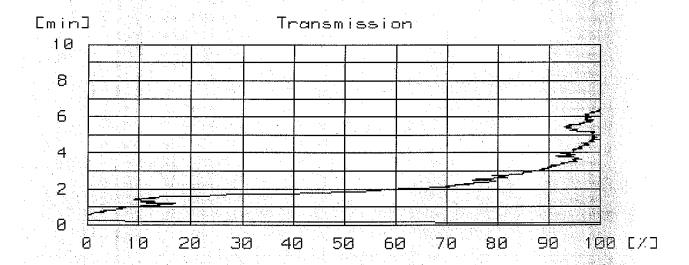
This test report is a translation of the German version 2017-1364 (issued 02.05.2017). In case of doubt only the German version is valid This test report contains 9 pages and 4 annexes.



Annex 1 to the Test report No. 2017-1364 issued 02.05.2017

Sample A:



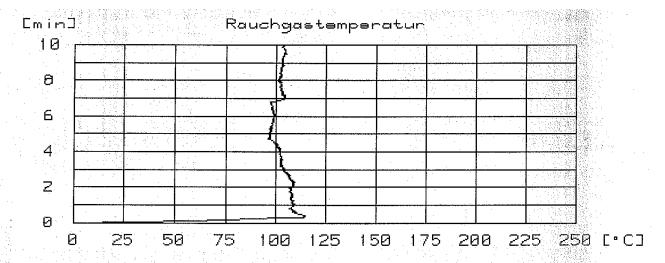


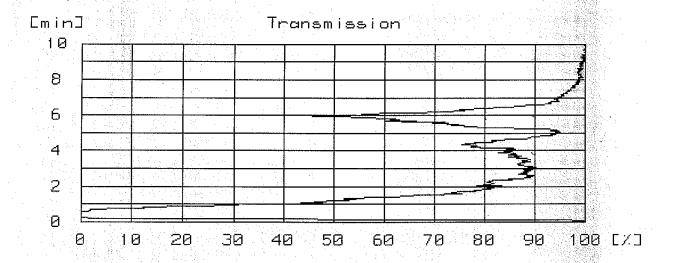


Testing. Advising. Assuring.

Annex 2 to the Test report No. 2017-1364 issued 02.05.2017

Sample B:



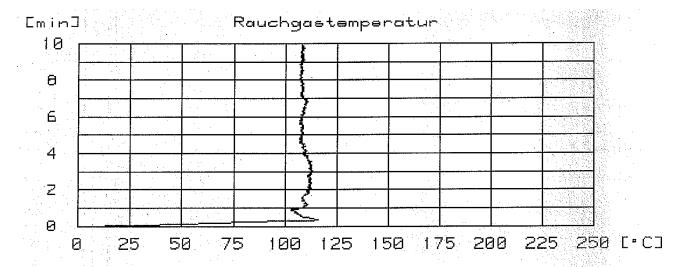


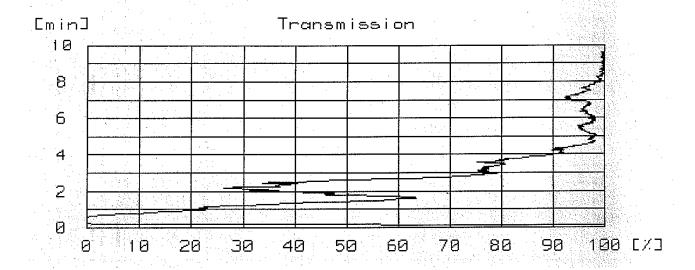


Testing. Advising. Assuring.

Annex 3 to the Test report No. 2017-1364 issued 02.05.2017

Sample C:







Testing. Advising. Assuring.

Annex 4 to the Test report No. 2017-1364 issued 02.05.2017

Sample D:

